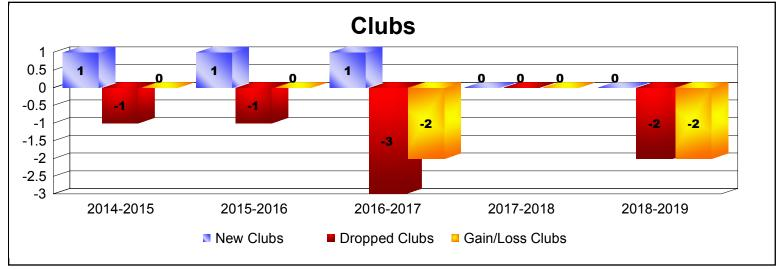
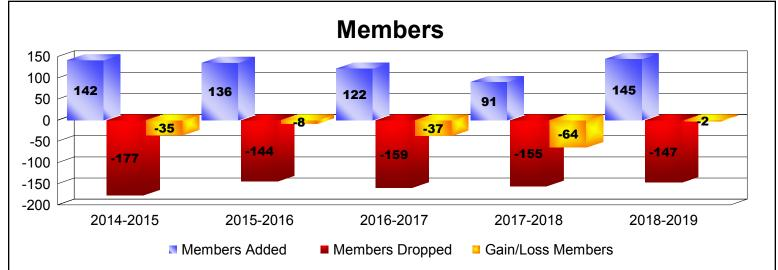
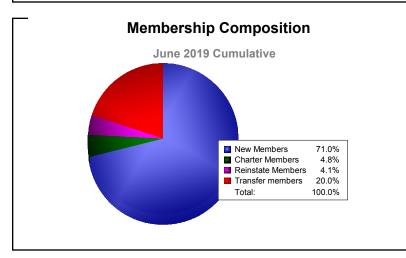
District 112 C

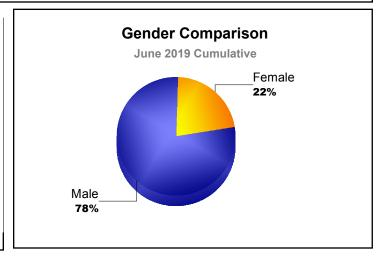
As of June 2019 Cumulative

Year	New Clubs	Dropped Clubs	Gain/ Loss Clubs	New Members	Charter Members	Reinstate Members	Transfer Members	Total Member Added	Total Members Dropped	Gain/ Loss Members
2014-2015	1	-1	0	88	22	11	21	142	-177	-35
2015-2016	1	-1	0	97	22	3	14	136	-144	-8
2016-2017	1	-3	-2	84	28	1	9	122	-159	-37
2017-2018	0	0	0	47	8	3	33	91	-155	-64
2018-2019	0	-2	-2	103	7	6	29	145	-147	-2
Average	1	-1	-1	84	17	5	21	127	-156	-29









MBR0065 Page 1 of 1 10/3/2019 3:08:22PM